



Thermostatic valves are a cheap and reliable thermoregulation solution for reducing energy consumption.

The built in liquid sensor regulates and keeps the room temperature to the pre-set value.

The thermostatic valves must be installed far from any object, such as shelves, curtains or furniture, which may interfere with the temperature detection.

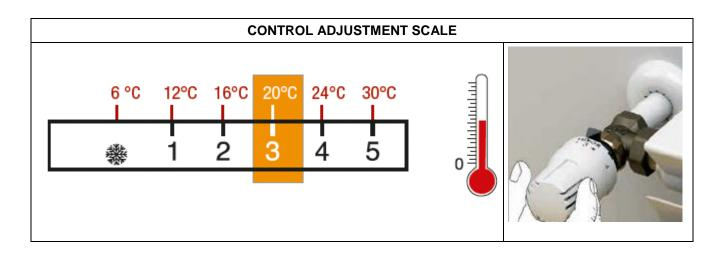
TECHNICAL DATA:	Max working pressure:	10 bar
	Max working temperature:	120 °C
	Max differential pressure:	1 bar
	Max room temperature:	40 °C

CONSTRUCTION FEATURES:	Sensor:	Liquid
	Hysteresis:	< 0.4 K
	Response time (Z):	22 min.
	Influence of water temperature (W):	0.25 K
	Inalterability range:	-15 °C ÷ +50 °C
	Storage temperature:	-15 °C ÷ +50 °C
	Intermediate position:	Pos. "3" = 20 °C
	Head material:	ABS white RAL9016
	Ferrule material:	CW 614 N UNI-EN 12164-98

Sede amministrativa, stabilimento e uffici commerciali – administrative office, factory and commercial office via Madonnina, 94 – 25018 Montichiari - (BS) – Tel.: 030-9961161 – Fax: 030-9961165 – info@luxor.it – www.luxor.it Pagina 1 di 4




DIMENSIONAL DRAWINGS											
7 - 26 - 1 	Article:				TT 3000						
	Description			Thermostatic head with built in sensor							
	Connection:			-							
	Code	Size	А	В	С	D	Е	F	G	н	L
	69100000	M30x1.5	75	80	46,5	-	-	M30x1.5	-	-	-
	-	-	-	-	-	-	-	-	-	-	-
	-	-	-	-	-	-	-	-	-	-	-



OPERATION:	OPERATION:	1. Regulation knob
	2	2. Liquid sensor
		3. Rod
		4. Body
		5. Fixing ferrule

Sede amministrativa, stabilimento e uffici commerciali – administrative office, factory and commercial office via Madonnina, 94 – 25018 Montichiari - (BS) – Tel.: 030-9961161 – Fax: 030-9961165 – info@luxor.it – www.luxor.it Pagina 2 di 4



The thermostatic valve is a proportional temperature controller with a sensor (2) filled with high expansion liquid. This liquid, placed inside the regulation knob (1) can proportionally expand and diminish in accordance with the increase or reduction of the room temperature. When the room temperature increases the liquid inside the bellows expands pushing the valve control stem down against the return spring. This closes the valve reducing fluid flow to the radiator to cool the room proportionally to the set temperature. When the temperature decreases there is an opposite action, the bellows contracts and the valve spring opens the valve increasing the fluid flow to the radiator to warm the room. The thermostatic heads keeps the room temperature constant which means guaranteed energy savings. By regulating the knob it is possible to set the required value, the numbers indicate the temperature value as shown in the control adjustment scale.




Before installation select position 5 on the valve knob. Unscrew the white protection cap of the thermostatizable valves series Thermo Tekna. Screw the Thermostatic valve and select the required temperature.

	Picture 1		ING Picture 2		Picture 3
It is possible to limit or b required is 3, first rotate	the head to m	atch number 3. At the b	ottom there is	a spline, when inserting	g the limiter

required is 3, first rotate the head to match number 3. At the bottom there is a spline, when inserting the limiter across this spline the temperature will be blocked (picture 1), Inserting the limiter on the left of the spline the limit will be from value 3 to 5 (picture 2) while when inserting the limiter on the right the limit will be from 3 to \*(picture 3).

Sede amministrativa, stabilimento e uffici commerciali – administrative office, factory and commercial office via Madonnina, 94 – 25018 Montichiari - (BS) – Tel.: 030-9961161 – Fax: 030-9961165 – info@luxor.it – www.luxor.it Pagina 3 di 4





To avoid excessive noise, do not use thermostatic values with value  $\Delta P$  higher than 0.2-.

TENDER SPECIFICATIONS					
Article code	69100000				
Thermostatic head energy "*" to "5", corresponding temperature.	efficient with control knob and liquid sensor. Regulation scale from antifreeze to a regulation range from 6° to 30°C. Possibility to limit or block the	TT 3000			

Sede amministrativa, stabilimento e uffici commerciali - administrative office, factory and commercial office via Madonnina, 94 – 25018 Montichiari - (BS) – Tel.: 030-9961161 – Fax: 030-9961165 – info@luxor.it – www.luxor.it Pagina 4 di 4